# FORMULATION AND IN VITRO EVALUATION OF SUSTAINED RELEASE GASTRORETENTIVE TABLETS OF METFORMIN HYDROCHLORIDE

Ritesh Kumar<sup>\*1</sup>, Amrish Chandra<sup>2</sup>, Seema Garg<sup>3</sup>

\*<sup>1</sup>College of Pharmacy, Agra, Uttar Pradesh, India <sup>2</sup>Amity Institute of Pharmacy, Amity University, Noida, Uttar Pradesh, India <sup>3</sup>Amity Institute of Applied Sciences, Amity University, Noida, Uttar Pradesh, India

## ABSTRACT

In the present study hydrophilic gelling polymer based gastroretentive (floating) tablets of metformin hydrochloride were formulated and evaluated for increase bioavailability by increasing gastric residence time and sustained release of drug on the upper part of gastrointestinal tract thereby diminishing side effects and enhanced patient compliance. Metformin hydrochloride, an oral antidiabetic having narrow absorption window in the upper part of gastrointestinal tract, was formulated as floating matrix tablet using gas generating agent (potassium bicarbonate) and hydrophilic gelling polymer hydroxyl propyl methyl cellulose (hypromellose) by wet granulation technique. The formulation was optimized on the basis of in vitro drug release profile using 23 full factorial design with t50% and t80% as the kinetic parameters. The prepared formulations were evaluated for floating time and in vitro drug release characteristics using modified dissolution method. All formulations possessed good floating properties with total floating time more than 12 hours. Formulations with high amount of hypromellose were found to float for longer duration and provide more sustained release of drug. The formulated drug delivery system was found to be independent of pH. Result showed the formulation F4 to closely match the extra design checkpoint (F9) formulation with a similarity factor value of 98.13. Matrix characterization included photomicrograph, scanning electron microscopy which showed definite entrapment of drug in the matrix. Release kinetics of formulations followed Higuchi model with anomalous non fickian diffusion. Hence it is evident from this study that gastroretentive tablets could be a promising delivery system for metformin hydrochloride with sustained drug release action and improved drug bioavailability.

**Keywords:** Metformin; Hypromellose; Gastroretentive; Matrix.

## INTRODUCTION

Diabetes mellitus is a syndrome characterized by chronic hyperglycemia and disturbances of carbohydrate, fat and protein metabolism associated with absolute or relative deficiencies in insulin secretion and/or insulin action. Diabetes particularly Non-Insulin Dependent Diabetes Mellitus (NIDDM) or Type II Diabetes Mellitus accounts for over 85% of diabetes worldwide and is the consequence of a deficiency in insulin action due to abnormalities at the cell surface or within the cell, a deficiency in insulin secretion or a combination of these processes. The deficit in insulin action results in hyperglycemia and other metabolic disturbances.<sup>(1)</sup>

Metformin hydrochloride is a biguanide glucoselowering agent that has been widely used in management of NIDDM. It improves glucose tolerance in NIDDM subjects, lowering both basal and postprandial plasma glucose. Metformin hydrochloride is incompletely absorbed from the gastrointestinal tract (GIT) with oral bioavailability of ≈50% due to narrow absorption window in the upper part of GIT. The drug is stable but the narrow absorption window of metformin hydrochloride in the upper part of GIT provides a rationale for developing a Floating Drug Delivery System (FDDS) for this drug. Such a dosage form (FDDS) would be retained for prolonged periods of time in stomach and release drug in a sustained manner, thus providing drug continuously to its absorption sites in a controlled manner and increases the magnitude of drug effect.<sup>(2)</sup>

FDDS, float and can be retained in the stomach due to their lower bulk density than the gastric contents and remain buoyant in the stomach for prolonged period of time without affecting the gastric emptying rate of other contents.<sup>(3)</sup>

In the present study floating matrix tablets of metformin hydrochloride were prepared with

\*Corresponding author: Email: ritesh pharma@rediffmail.com hydrophilic gelling polymer (HPMC) and an effervescent agent (potassium bicarbonate) to provide sustained release of metformin hydrochloride upto 12 hours in the gastric medium.

and dried in an oven at  $45^{\circ}$ C for 2 hours. The dried granules were then lubricated with magnesium stearate (1% w/w) and purified talc (1% w/w) and compressed on a hydraulic press using 13 mm flat

Ingredients	F <sub>1</sub>	F <sub>2</sub>	F <sub>3</sub>	F <sub>4</sub>
Metformin hydrochloride (mg)	500	500	500	500
Hypromellose 15000 cps (mg)	80	200	80	200
Potassium bicarbonate (mg)	20	20	50	50
Anhydrous citric acid (mg)	10	10	10	10

All batches contained 1% w/w talc, 1% w/w magnesium stearate and anhydrous lactose q.s. upto 700 mg.

# MATERIALS AND METHODS

## Materials

Metformin Hydrochloride was obtained as gift sample from Aristo Pharma Ltd., Bhopal, India. Di potassium hydrogen ortho phosphate, potassium bicarbonate, potassium dihydrogen ortho phosphate, hydrochloric acid were purchased from Qualigens Fine chemicals, Mumbai, India. Different viscosity grades of Hydroxy Propyl Methyl Cellulose i.e. 4000 cps, 5600 cps, 15000 cps were procured from Titan Biotech Ltd, India. All the ingredients used were of pharmaceutical grade. Solvents of reagent grade and triple distilled water were used in all experiments.

#### Methods

# Preparation of Gastroretentive Tablets of Metformin Hydrochloride

Floating tablets of Metformin hydrochloride were prepared by non-aqueous wet granulation (95%v/v ethanol as granulating agent) method using variable amounts of potassium bicarbonate -gas generating agent) and water swellable polymer (Hydroxy Propyl Methyl Cellulose 15000 cps) as hydrophilic matrix in each formulation as per the 2<sup>2</sup> full factorial design. Anhydrous lactose was used as a diluent. Constant loading of 500 mg drug with other excipients were carried out, a sufficient volume of granulating agent (95%v/v ethanol) was added slowly. The mixture was then blended by geometric mixing as per the design, after enough cohesiveness was obtained. The granules were sieved (30 mesh) punch.<sup>(4,5)</sup> The composition of each formulated tablets are shown in Table 1.

#### In Vitro Floating Time Study

 Table 2. Comparative responses (t<sub>50%</sub> and t<sub>80%</sub>)
 of different formulations (F<sub>1</sub>- F<sub>4</sub>)

S. No.	Formu- lation code	t50% (h)*	t80% (h)*
1	$F_1$	3.01	8.49±0.44
2	$F_2$	±0.44	10.28±0.64
3	$F_3$	4.29	7.64±0.87
4	$F_4$	±0.43	9.24±0.56
		2.84	

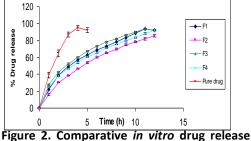
Floating time was determined by using a beaker containing 900 ml of 0.1 N Hydrochloric acid, pH 1.2 solution as a testing medium maintained at 37 ±0.5 °C. The time required to float the different experimentally designed matrix tablets of metformin was noted as floating (or buoyancy) lag time.<sup>(6)</sup> The floating duration of these tablets were determined visually.

#### In Vitro Drug Release Study

In vitro release study of Metformin Hydrochloride from the matrix tablets equivalent to 500 mg of drug was determined using the USP paddle apparatus with ring or mesh assembly containing 900 ml of 0.1 N Hydrochloric acid, pH 1.2 as a dissolution medium in which the dosage form was fully submerged. The paddle rotation speed was kept at 50 rpm, and a temperature of  $37 \pm 0.5^{\circ}$ C was maintained.<sup>(7)</sup> Five ml samples were withdrawn at predetermined intervals (0,1,2,3,4,5,6,7,8,9,10,11,12 hours). The samples were replaced by its equivalent volume of fresh dissolution medium to maintain the sink condition. The withdrawn aliquots were filtered using whatman filter paper and assayed at 230 nm in UV spectrophotometer.

#### **Kinetics of Drug Release**

Data obtained from *in vitro* release studies was fitted to various kinetic equations to find out the mechanism of drug release from sustained release gstroretentive matrix tablets. The kinetic models used were zero - order equation <sup>(8)</sup>, first - order



profiles of formulations (F<sub>1</sub>-F<sub>4</sub>) with pure drug conventional formulation

equation <sup>(9)</sup>, Higuchi model <sup>(10)</sup>, Hixson-Crowell cube root law <sup>(11)</sup> and Koresymer and Peppas model <sup>(12)</sup> to further characterize the type of release.

#### **Photomicrographs of Matrix Granules**

Photomicrographs of floating matrix granules and hydrocolloid gel barrier (hydrogels) formed on contact with 0.1 N HCl after dissolution for their porous structure were obtained by cutting cross section of granules and hydrogels and examined at 45 x under photomicrographs apparatus.

## **RESULTS AND DISCUSSION**

#### In Vitro Floating Time Study

Floating time was determined and the result showed a lag time for all the experimentally designed floating matrix tablets of metformin hydrochloride. Tablets remained afloat for more than 12 hours in the medium studied. This phenomenon might be due to the outermost hydrophilic colloid (HPMC) which upon contact with an acidic medium (gastric fluid) hydrated to form an outside gel barrier around the tablets (Figure 1 a, b) that acquired and maintained a bulk density of less than one thereby being buoyant in the medium. Formulations with high amount of HPMC led to increased floating duration.

#### In Vitro Drug Release Study

Compared to conventional tablets of metformin hydrochloride without the polymer, all formulations tested showed sustained action of metformin hydrochloride over 12 hours (Figure 2). Results of the study showed higher amounts of HPMC retarded drug release probably due to increased swelling and increased gel barrier between the dissolution medium outside and the drug inside the formulation, as the concentration of HPMC increased from one level to another as is evident from the delayed  $t_{50\%}$ and  $t_{80\%}$  of formulations (F<sub>2</sub> and F<sub>4</sub>) compared to the formulations containing lower amounts of HPMC (F<sub>1</sub> and F<sub>3</sub>). Formulations with high amount of






Figure 1. *In vitro* floating study of metformin hydrochloride in 0.1 N HCl, pH 1.20

potassium bicarbonate ( $F_3$  and  $F_4$ ) gave an initial burst release followed by a more sustained action.

This might be due to the presence of increased amount of potassium bicarbonate initially to cause excess carbon dioxide generation which not only decreased the lag time to float but also caused cracks or pores in the matrix of the granules and helped in increase the drug release. Later as gelling occurred (polymer activity), the process of carbon dioxide escaping from the matrix decreased. Formulation  $F_4$  was selected as an optimized formulation due to its suitable release profile as compared to other formulations.

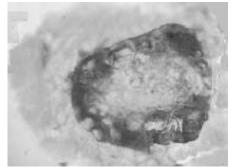


Figure 3 (a): Photomicrograph of matrix granules




Figure 3 (b): Photomicrograph of floating porous hydrogels in 0.1 N HCl

## **Kinetics of Drug Release**

All the above - described models for selecting the release profile were applied on formulations  $F_1$  to  $F_4$ . The best fit model in case of all the formulations was determined by considering the higher correlation coefficient value (r). The release data for majority of the formulations seem to fit the Higuchi model better. The drug release data further analyzed for diffusion exponent (n> 0.5) for all the formulations confirmed drug release followed non-Fickian diffusion, which meant that the release of metformin hydrochloride from the dosage unit was of anomalous type.

## **Photomicrographs of Floating Matrix Granules**

Photomicrographs of floating matrix granules showed definite entrapment of drug in matrix form (figure 3a) as time passed hydrocolloid gel barrier (hydrogels) formed on contact with 0.1 N HCl in the granules showed numerous pores structure as shown in figure 3b.

## CONCLUSION

tablets of metformin Floating matrix hydrochloride were successfully formulated using a swellable hydrophilic polymer (HPMC) and potassium bicarbonate for sustained drug release using wet granulation method. Upon contact with gastric fluid, hydrogels formed that showed presence of porous structure in matrix granules. Formulations with high amount of hypromellose were found to float for longer duration and provide more sustained release of drug. All of formulations followed Higuchi kinetics and the release mechanism was non-Fickian diffusion. Hence it is evident from this study that effervescent floating matrix tablet could be a promising delivery system for metformin hydrochloride with sustained release action and improved drug availability.

## REFERENCES

- Gilman A G, Rall T W and Taylor P 2001. Goodman and Gillman's The Pharmacological Basis of Therapeutics. The Mc Graw-Hill Companies Inc, New York.
- 2. Tripathi K D 2003: Essentials of Medical Pharmacology. Jaypee Brothers, New Delhi.
- Singh B N and Kim K H 2000: Floating drug delivery systems: An approach to oral controlled drug delivery via gastric retention. J. Cont. Rel.; 63 (1–2): 235-259.
- Bolton S 1990: Pharmaceutical Statistics Practical and Clinical Applications. Marcel Decker Inc. New York.
- Aulton M E 2002: Pharmaceutics: The science of dosage form design. Churchill Livingstone, New York.
- Chawla G, Gupta P, Koradia V and Bansal A K 2003: Gastroretention: a means to address regional variability in intestinal drug absorption. Pharm Tech.; 27 (7): 50-68.

- 7. Kumar R and Philip A 2007: Gastroretentive Dosage Forms for Prolonging Gastric Residence Time. Int J Pharm Med.; 21(2):157-171.
- Najib N and Suleiman M 1985: The kinetics of drug release from ethyl cellulose solid dispersions. Drug Dev Ind Pharm.; 11: 2169-2181.
- 9. Mulye N V and Turco S J 1995: A simple model based on first order kinetics to explain release of highly water soluble drugs from porous dicalcium phosphate dihydrate matrices. Drug Dev Ind Pharm.; 21: 943-947.
- 10. Higuchi T 1963: Mechanism of sustained action medication, theoretical analysis of rate of release of solid drugs dispersed in solid matrices. *J Pharm Sci.*; 52: 1145-1149.
- 11. Hixson A W and Crowell J H 1931: Dependence of reaction velocity upon surface and agitation: I-theoretical consideration. *Ind Eng Chem.*, 23: 923-931.
- 12. Korsmeyer R W, Gurny R, Doelker E M, Buri P and Peppas N A 1983: Mechanism of solute release from porous hydrophilic polymers. *Int J Pharm.*, 15: 25-35.